

### Data Sheet 2.04 Issue A









### ESP40-1 AND ESP40-2 Supervisory Pressure Switches

#### Description

EPS40 Series switches are designed for use in dry pipe systems or pressure tanks and water pressure supplies of automatic water control valves.

- Sensitivity adjustment wheel, no special tools required
- Reinforced diaphragm resists pressure spikes
- Two conduit entrances
- Both one- and two-switch models available

The EPS40-1 has a single SPDT switch while the EPS40-2 model contains two SPDT switches. The EPS40 Series features field adjustable pressure sensitivity to provide an alarm response between 10 and 100 psi. All models are factory set for use in a nominal 40 psi system. The EPS40-1 is factory set to respond at 30 psi at decreasing pressure while the EPS40-2 is factory set to respond at 50 psi on rising pressure and 30 psi at decreasing pressure. The pressure adjustment wheel requires no special tools and does not affect switch synchronization on the EPS40-2. The EPS40-1 and EPS40-2 supervisory pressure switches are NEMA 4 rated.



#### Specifications, EPS40-1 and EPS40-2

### Architectural/Engineering Specifications EPS40-1 (SPDT), EPS40-2 (2/SPDT)

Model shall be an EPS40-1 or EPS40-2 pressure type water flow switch as supplied by Rapidrop Global Ltd. They shall be installed on the sprinkler system with connection as shown on the drawings and/or as specified herein. Pressure switches shall be of the bellows-activated type. Switches shall have a maximum service pressure rating of 250 psi and shall be adjustable from 10 – 100 psi. There shall be one (1) or two (2) SPDT contacts rated at 10.0 Amp @ 125/250 VAC and 2.5 Amp @ 6/12/24 VDC. The contractor shall furnish and install, where indicated on the plans, pressure switches according to appropriate NFPA standards. Switches shall be provided with a  $\frac{1}{2}$  NPT male pressure connection to be connected into the air supply line on the system side of any shut-off valve. Switches shall provide 1 knock out type and 1 open hole for 1/2" conduit fitting attachment and a ground screw provision for electrical grounding. The switch enclosure shall be weatherproof and carry a UL 4x/NEMA 4 rating when used with proper electrical fittings and conduit. The cover shall incorporate tamper-resistant screws. The unit shall be listed by Underwriters Laboratories, Inc., the California State Fire Marshal, MEA, CSFM, LPCB, VdS and approved by Factory Mutual.

#### Physical/Operating Specifications

Maximum Operating Pressure	250 psi	
Maximum Adjustment Pressure Range	10 to 100 psi	
Differential	Approximately 3 psi @ 10 psi, 6 psi @ 100 psi	
Factory Setting	EPS40-1 operates at decreasing pressure at 30 psi EPS40-2 operates at increasing pressure at 50 psi and decreasing pressure at 30 psi	
Switch Contact Ratings	EP\$40-1: One set SPDT (Form C) EP\$40-2: Two sets SPDT (Form C) 10.0 A, ½ HP @ 125/250 VAC 2.5 A @ 6/12/24 VDC	
Pressure Connection	½" NPT male	
Dimensions	5.12" H × 3.325" W × 4.250" L (13.0 cm × 8.4 cm × 10.8 cm)	

Operating Temperature Range	Indoor or outdoor use: -40°F to 160°F (-40°C to 71°C)
Cover Tamper Switch	UL Models: Optional P/N 546-8000 ULC Models: Factory Installed
Enclosure	Rated UL 4x, NEMA 4 for indoor or outdoor use
Shipping Weight	1.2 lbs. (.54 Kg)
Service Use	Automatic Sprinkler: NFPA 13 One or Two Family Dwelling: NFPA 13D Residential Occupancies up to 4 Stories: NFPA 13R National Fire Alarm Code: NFPA 72
Warranty	3 years

Manufactured by System Sensor who have the FM, VdS Approval and UL Listing

DS: 2.04 © 2017 Rapidrop

Rapidrop Global Ltd T: +44 (0) 1733 847 510 F: +44 (0) 1733 553 958 e: rapidrop@rapidrop.com w: www.rapidrop.com



# Data Sheet 2.04 Issue A

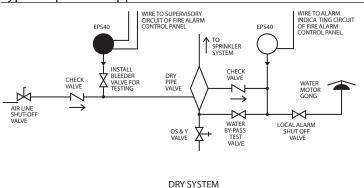




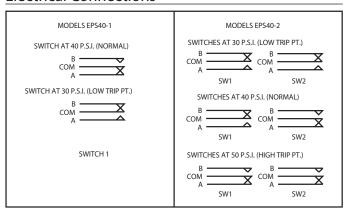


# ESP40-1 AND ESP40-2 Supervisory Pressure Switches

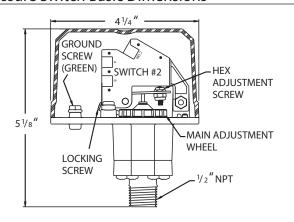
### **Typical Sprinkler Applications**



### **Electrical Connections**



### **Pressure Switch Basic Dimensions**



### **Ordering Information**

Part No. Description	Description	
EP\$40-1	Low Pressure Supervisory Switch, One SPDT, 10–100 PSI	
EP\$40-2	High/Low Pressure Supervisory Switch, Two SPDT, 10–100 PSI	
EPSA40-1	Low Pressure Supervisory Switch, One SPDT, 10–100 PSI (ULC Model)	
EPSA40-2	High/Low Pressure Supervisory Switch, Two SPDT, 10–100 PSI (ULC Model)	
Replacement Parts		
\$07-66-XX	Replacement Tamper Screws for Cover of EPS	
WFDW	Replacement Tamper Proof Wrench for Cover of EPS	
546-8000	Cover Tamper Switch for EPS Series	

Manufactured by System Sensor who have the FM, VdS Approval and UL Listing

DS: 2.04 Issue A 10/01/17 © 2017 Rapidrop

Rapidrop Global Ltd
T: +44 (0) 1733 847 510 F: +44 (0) 1733 553 958
e: rapidrop@rapidrop.com
w: www.rapidrop.com